
PENDRY RESIDENCE TAMPA, FLORIDA

RESIDENTIAL SCOPE

100% SCHEMATIC DESIGN + 25% DESIGN DEVELOPMENT PRESENTATION PACKAGE APRIL 15TH, 2021





PRESENTED ON 2020-12-01 _____

- RESIDENTIAL LOBBY (100% SD)
- RESIDENTIAL LIBRARY (100% SD)
- RESIDENTIAL ROOFTOP LOUNGE (100% SD)
- RESIDENTIAL ROOF TOP POOL (100% SD)

100% SD + 25 % DD 2021-04-15 _____

- RESIDENTIAL LOBBY CORRIDOR
- RESIDENTIAL GF ELEVATOR LOBBY
- ELEVATOR CAB
- TYP. SUITE FLOOR ELEVATOR LOBBY
- TYP. SUITE FLOOR CORRIDOR & SUITE ENTRY



WE DO MORE THAN INTERIOR DESIGN.

We think beyond walls and floors and imagine the shared experience.

WE CREATE MORE THAN PRETTY PICTURES.

Studio Munge creates the energy that audiences respond to and brings businesses to life.


Since 1997, we have been positively impacting the communities and cities we design in.

WE IMAGINE EXCITING SPACES.

Spaces that people want to be a part of. We have a keen insight, foresight, and passion for the flow of design that brings a space to life.



CALIFORNIA MODERNISM MEETS COASTAL FLORIDA



THE JOURNEY | CALIFORNIA MODERNISM MEETS COASTAL FLORIDA









COASTAL & FRESH

CALIFORNIA EASE

MODERN EDGE

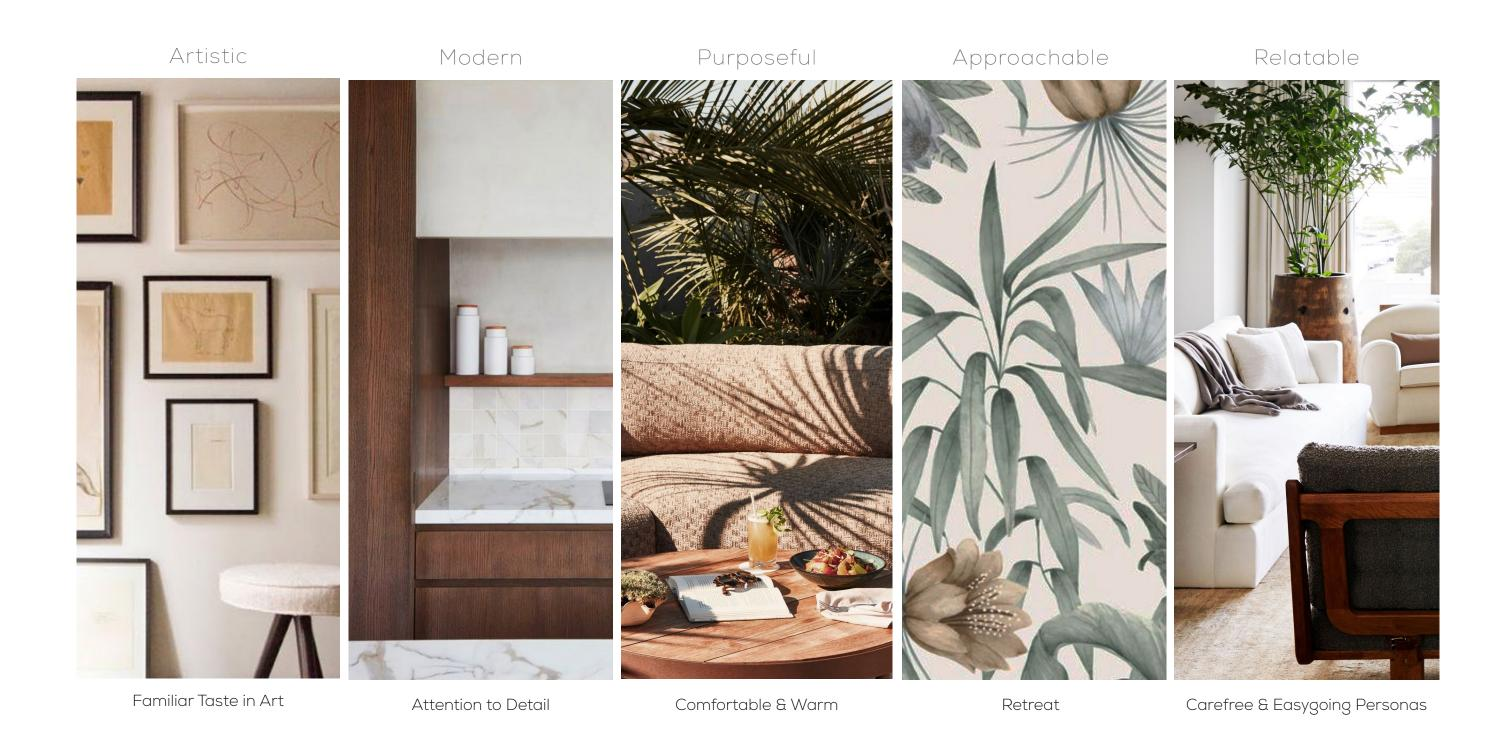
WARM & COMFORTABLE

PURPOSEFUL & CURATED


RELATABLE & APPROACHABLE

pendry, tampa SM


THE JOURNEY | OVERARCHING DESIGN PRINCIPALS



THE JOURNEY | OVERARCHING DESIGN PRINCIPALS








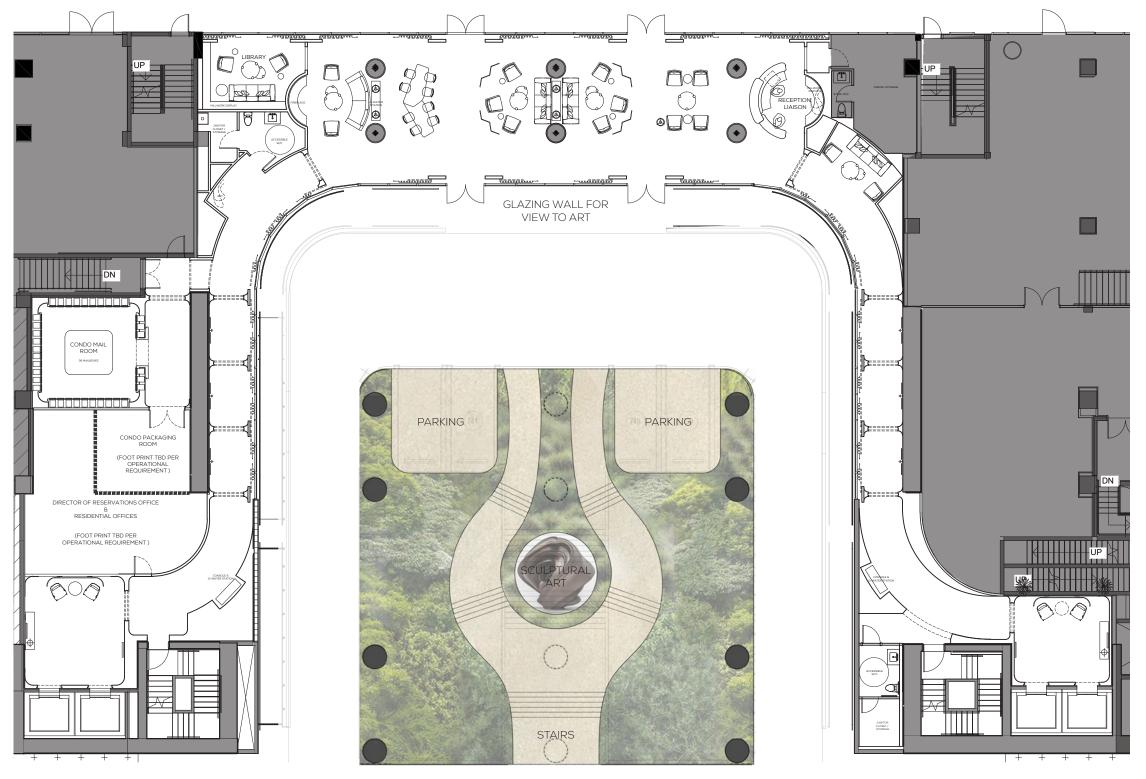
PENDRY RESIDENCES

A RESIDENCE ON THE RIVER





A glimpse at your residence on the river

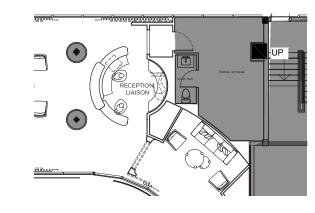


GREENERY

Connection to the Boardwalk




Textured Materiality Inviting Lush Landscaping



Lush Greenery

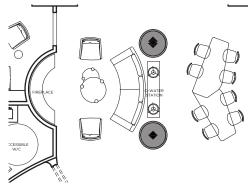
Layered & Orderly Ceiling Details





Light Palette with Subtle Contrasts

Residential Sensibility




Captivating Focal Point













Curious & Unexpected Details

Intimate Atmosphere

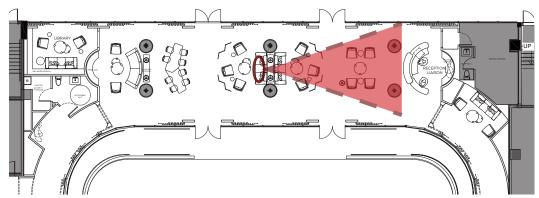
Refined Craft



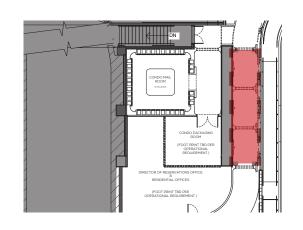
Curved & Soft Ceiling Gestures




Spanish Articulations Vibrant & Sophisticated Thresholds



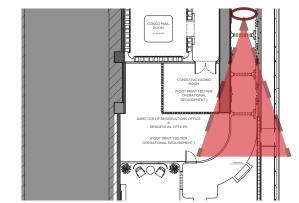







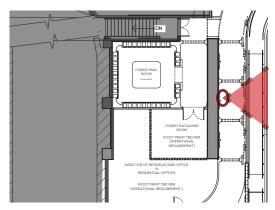
SV


THE JOURNEY | A RESIDENCE ON THE RIVER - ELEVATOR CORRIDOR VIEW

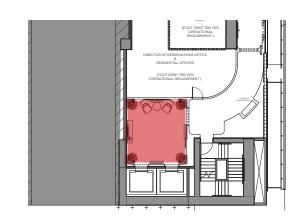


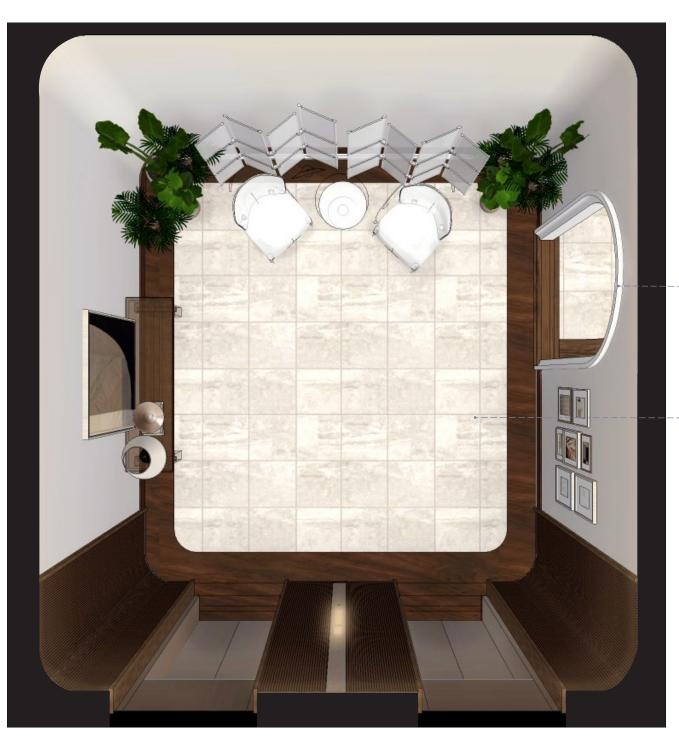


THE JOURNEY | A RESIDENCE ON THE RIVER - ELEVATOR CORRIDOR GLAZING VIEW









--- PLASTER FINISH ARCH

--- 24 " X 24" STONE FLOORING TILE WITH WOOD BORDER

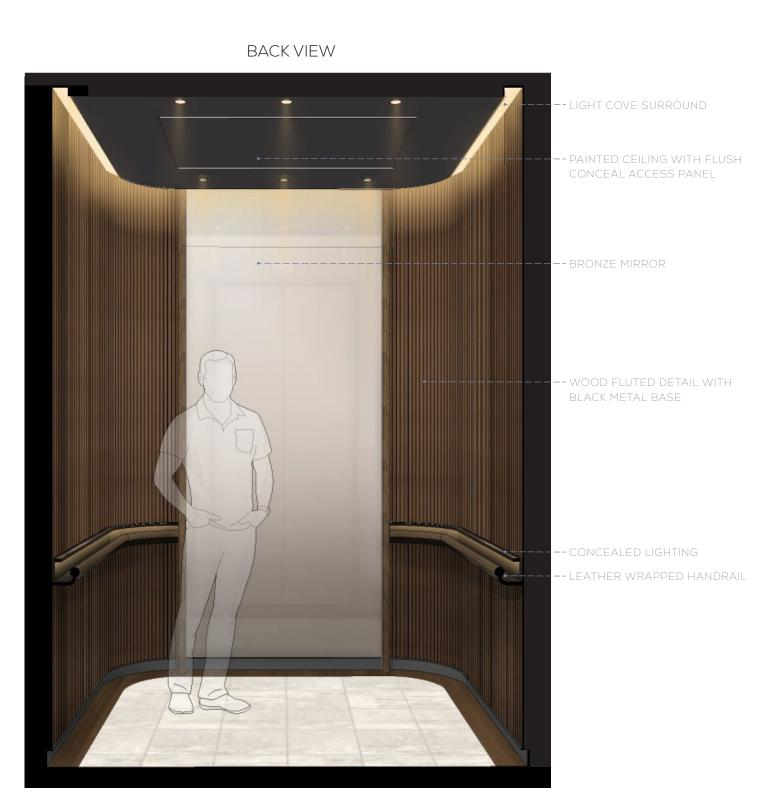
THE JOURNEY | A RESIDENCE ON THE RIVER - ELEVATOR LOBBY





THE JOURNEY | A RESIDENCE ON THE RIVER - ELEVATOR CAB VIEWS

FRONT VIEW FLUSH INDICATOR WITH MATCHING METAL FINISH INTEGRATED PUNCH THROUGH BUTTONS WITH FLUSH PANEL -----



 \overline{SM}

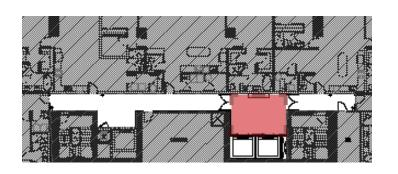
21 PENDRY, TAMPA





Relaxed & Refined

Light Palette with Subtle Contrasts

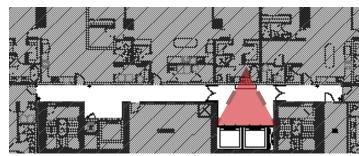





---- 24" X 24" STONE TILE

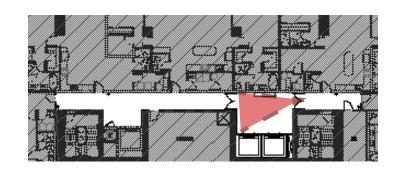
-- WOOD BORDER


THE JOURNEY | A RESIDENCE ON THE RIVER - TYP. SUITE FLOOR ELEVATOR LOBBY



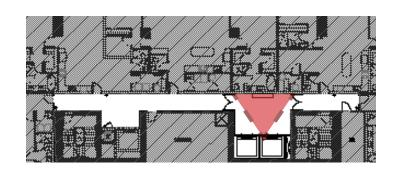


THE JOURNEY | A RESIDENCE ON THE RIVER - TYP. SUITE FLOOR ELEVATOR LOBBY





THE JOURNEY | A RESIDENCE ON THE RIVER - TYP. SUITE FLOOR ELEVATOR LOBBY

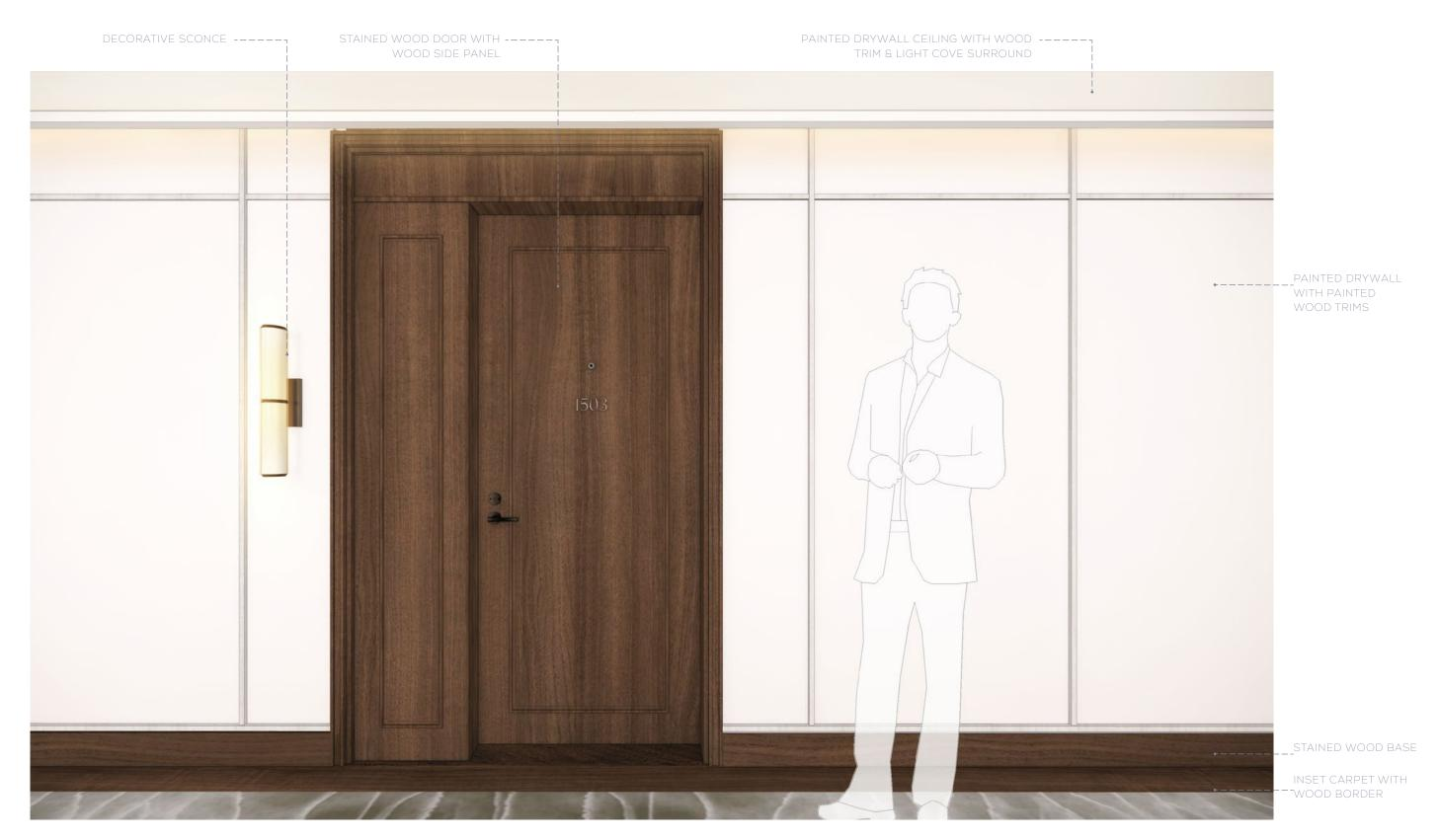


BRONZE METAL SIGNAGE AS DESIGN INTENT, SIGNAGE CONSULTANT TO
DEVELOP ALONG WITH PROJECT BRANDING. NUMBERING SYSTEM TO BE
CONFIRM BY OWNERSHIP



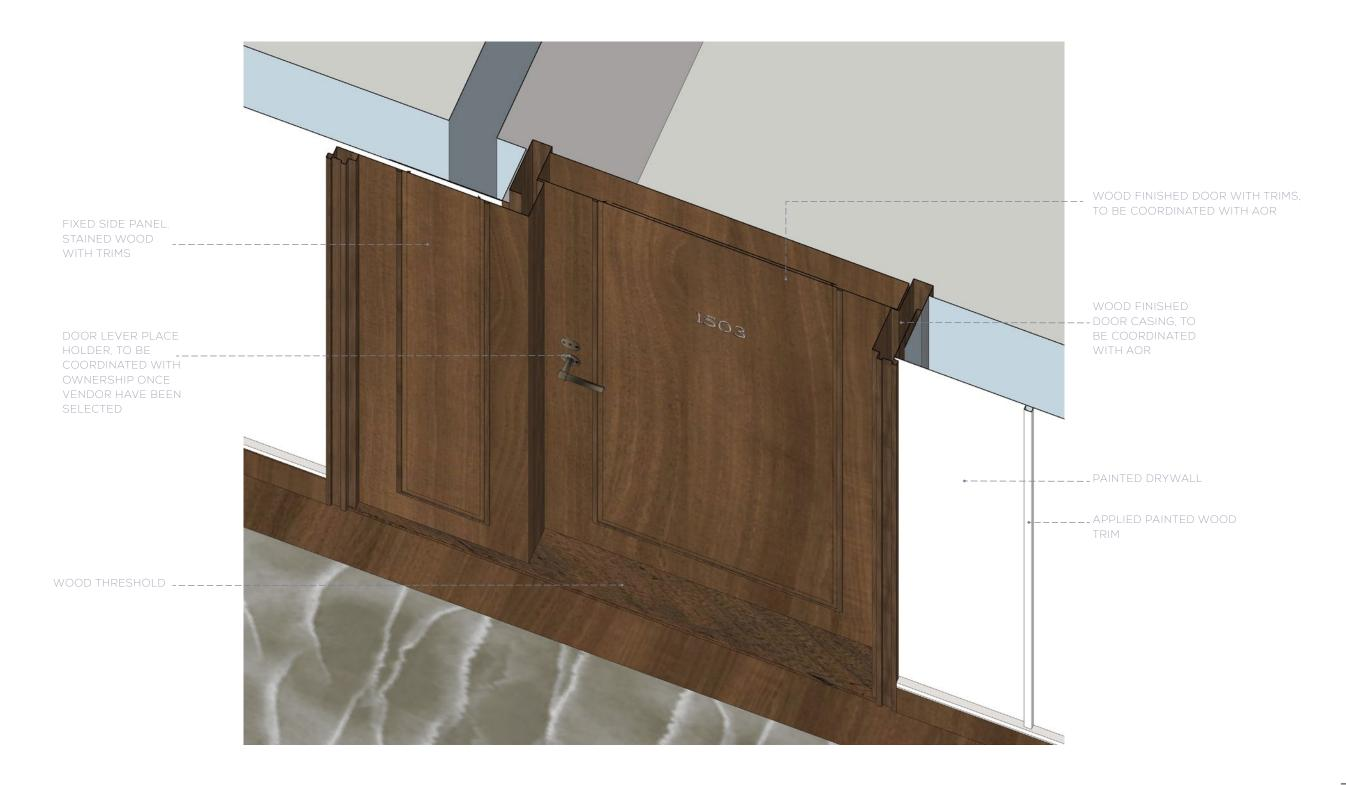
THE JOURNEY | A RESIDENCE ON THE RIVER - TYP. SUITE ENTRY

28



 \overline{SM}

THE JOURNEY | A RESIDENCE ON THE RIVER - TYP. SUITE ENTRY - DETAIL



 \overline{SM}

PENDRY TAMPA | RESIDENTIAL DESIGN SUMMARY


































PENDRY, TAMPA 30

THANK YOU

